# Organizational Chart

#### Executive Officer ■Board of Directors Chairman Takashi Ando President ..... Hiroki Takasaki Kiyomi Suzuki (Division Director, Railroad Operations HQ.) Executive Vice-President Hiroki Takasaki President Representative Director----- Kiyomi Suzuki Senior Managing Executive Officer Hiroshi Yano Michio Iwakiri Director Michio Iwakiri (Division Directo r, Promotion of Regional Revitalization HQ.) Yukinaga Furuhashi Kimiharu Banno (Assistant Division Director, Railroad Operations HQ. and General Manager, General Safety Dept.) Satoshi Kato Atsuko Fukushima Managing Executive Officer Mitsugu Momiyama Hiroyasu Naito Yukinaga Furuhashi nager, Group Business Dept.) Nobuhiko Murakami Satoshi Kato eral Manager, Human Resources Dept.) Katsuhiko Yoshiguchi (General Manager, Digital J ■Board of Company Auditors igital Innovation Dept. Takeshi Suzuki Senior Audit & Supervisory Board Member (full-time) Akira Matsushita (General Manager, Management Strategy Dept.) Tetsuya Sakurai Executive Officer Naoki Ando Audit & Supervisory Board Member Toshio Mita (Assistant Division Director, Promotion of Regional Revitalization HQ.) Kazuo Sassa Tomonori Kawatsu eral Manager, Finance and Accounting Dept.) Hiroshi Mutou **Biji Fukuta** (Assistant Division Director, Railroad Operations HQ. and General Manager, Operation Safety Dept.)

Hidenori Makino

Osamu Horioka

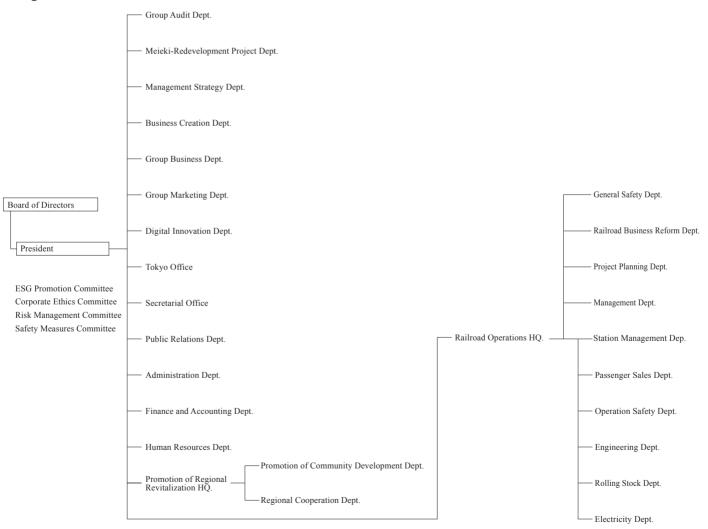
Hiroshi Hibino

iger, Administration Dept.)

, ad Operations HQ. and General Manager, Railroad Business Reform Dept. and General Manager, Project Planning Dept.)

(As of June 28, 2023)

#### Organizational Chart



#### Board of Company Auditors

Audit & Supervisory Board Member (full-time)

Audit & Supervisory Board Members' Office Nagoya Railroad Health Insurance Association -- Meitetsu Hospital Nagoya Railroad Benefit Association

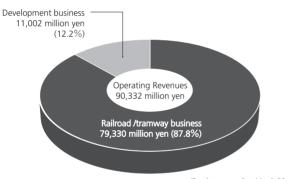
# Nagoya Railroad Co., Ltd.

# ■Summary of Company

Establishment	June 13, 1921 (Original establishment June 25, 1894, as Aichi Basha Tetsudo)		
Head Office	1-2-4 Meieki, Nakamura-ku, Nagoya-shi, 450-8501		
Paid in Capital	101,158 million yen (as of end of March 2023)		

# Description of Business

- •Railroad / Tramway Business
- •Development Business
- •Annual Operating Revenue
- 90,332 million yen (for the year ending March 2023)
- •Amount of Sales by Business

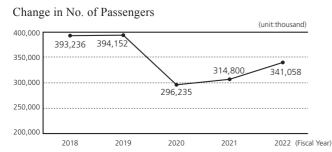


(For the year ending March 2023)

#### Outline of Railroad/Tramway Business

Туре	Name of Line	Operating Kilometers	Location	
Railroad Nagoya Line, Tokoname Line, Inuyama Line, Airport Line, and 15 other lines		437	Aichi and	
Tramway	Toyokawa Line	7.2	Gifu prefectures	
No. of passeng	prefectures			
No. of passeng				
	f March 2022)			

(as of end of March 2023)



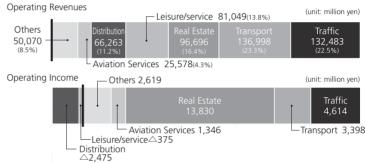
# The Meitetsu Group

# ■Overview of Fiscal 2022

### Overview of the Consolidated Data

No. of Companies		No. of Consolidated Subsidiaries: 107
		No. of Equity Method Affiliates: 13
No. of E	mployees	28,216
Operatir	ig Revenues	551,504 million yen
Profits	Operating Income	22,731 million yen
	Ordinary Income	26,362 million yen
	Net Income	18,850 million yen

# By Segment

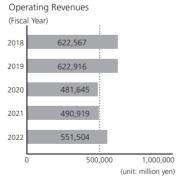


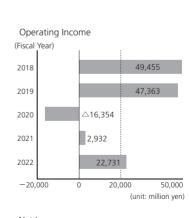
\*Note:Operating revenue and operating income for each segment are before intersegment elimination

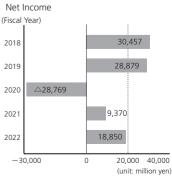
### Changes in No. of Group Companies

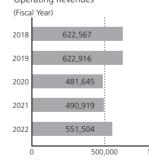
	<u>^</u>				
Fiscal Year	2018	2019	2020	2021	2022
No. of Consolidated Subsidiaries	117	113	109	109	107
No. of Equity Method Affiliates	15	15	14	13	13

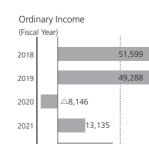
### **Financial Highlights**











26.362

2022

-10,000 0

30.000 (unit: million ven)

60.000